Attachment: Site Photos



Properties subject to the shared Parking Plan










West Building Elevations









Wall abutting residential uses to the south



East Building Elevation